

Description

RKB is a range of straight flow in-line centrifugal duct fans designed for rectangular ducts. They are compact, high capacity fans which operate quietly and can be fitted in any position.RKB fans have backward curved impellers and are designed to cope with high pressure and long duct. The fans have a rigid housing made from galvanised steel. They are moisture proof and approved for use in outdoor environments. The motors are maintenance free and protected from overheating by thermo contacts. The impellers only require occasional cleaning. This cleaning is made easy with the RKBrsquo;s swing out design. All fans are supplied fully wired and ready to fit in a sealed installation unit. The fans are not intended for transporting grinding dust, soot or similar. RKB fans come in 25 sizes.



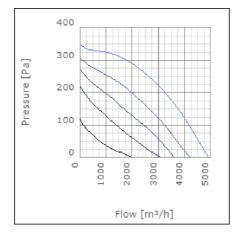
Technical data

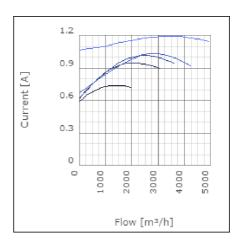
Parameter	Value	Unit
Voltage	400	V
Phase	3	~
Frequency	50	Hz
Power	0.53	kW
Current	1.2	Α
R.p.m.	15	r/s
Max. temperature of transported air	45	°C
Max. temperature of transported air when speed-controlled	45	°C
Sound pressure level at 3 m	57	dB(A)
Length	787	mm
Width	743	mm
Height	452	mm
Weight	41.5	kg
Enclosure class, motor	44	IP
Insulation class, motor	F	
Duct connection	700x400	
	mm	

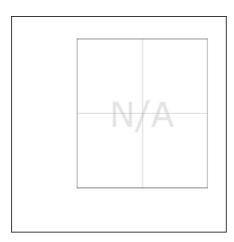
www.ostberg.com Page 1/4

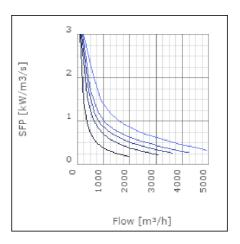


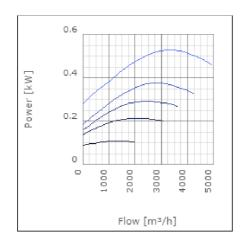
Diagrams

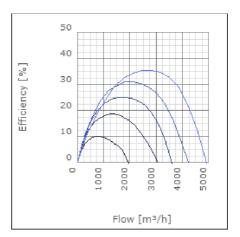








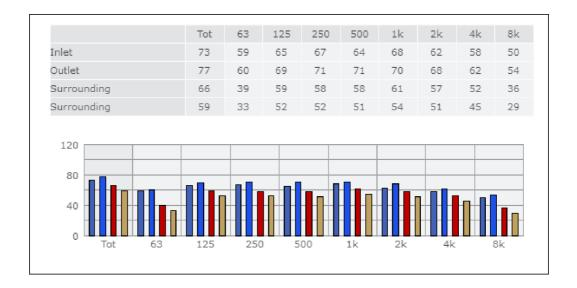




www.ostberg.com Page 2/4



Sound



Parameter

Distance: 3.000

Propagation type: Hemi-spherical

Equivalent absorption 20.00

area:

Checked point Working point

Flow	2658.273m³/h	Flow	2659.26m³/h
Static pressure	249Pa	Static Pressure	249Pa
		Power	0.52kW
		Speed	0r/s
		Current	1.19A
		Voltage	400V
		Efficiency	35.643%

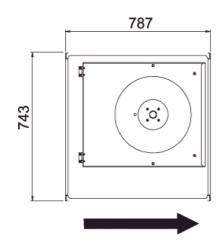
SFP

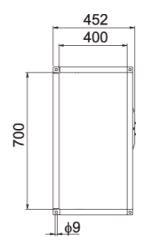
0kW/m3/s

www.ostberg.com Page 3/4

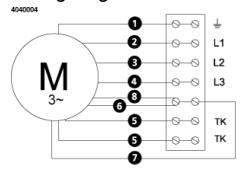


Dimensions





Wiring diagram



- M = Fan Motor
- M1) = Fan Motor
- (M2) Fan Moto
- M3 = Rotor Motor
- A Yellow/Green
- 2 = Black
- B = Blue
- 4 = Brown
- = White (TW)
- 6 = Orange
- 7 = Grey
- 3 = Red
- 9 = Green
- 10= Violet

Accessories

VRDT 2 VRTT 2

Electrical accessories

FLR 700x400 DS 700x400 LDR 700x400

www.ostberg.com Page 4/4